### DCCCD Strategic Plan – Thematic Priorities, Objectives & Measures

## Thematic Priority 1: Student Success

Justin H. Lonon Dr. Richard K. Plott

November 5, 2013

# **Update: Strategic Plan Reporting**

- Previous updates provided written report on Key Performance Indicators and direction of data Scorecard.
- Today's presentation will highlight some student success measures in this new format.

# Student Success and the Accountability Scorecard

- Student success is the first thematic priority.
- There are 12 measures associated with this priority.
- The state has identified 8 measures of accountability related to student success.

### **Accountability Scorecard**

http://www.dcccd.edu/Emp/Departments/IR/accountability/Pages/Accountability-Success.aspx

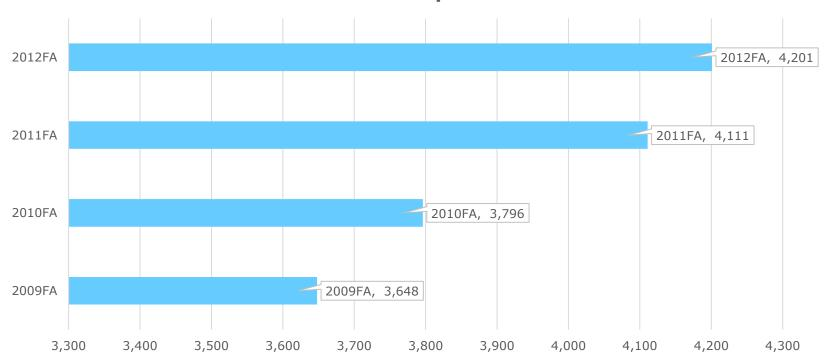
- Of these eight, there are data for comparison in five of the eight measures.
- Of these five, DCCCD has demonstrated positive growth in four.

## **Eight Accountability Measures**

- 1. College Readiness
- 2. First College Level Math
- 3. First College Level Reading/Writing
- 4. 15 Completed Semester Credit Hours
- 5. 30 Completed Semester Credit Hours
- 6. Degrees, Core Completers, & Certifications
- 7. Graduates in Critical Fields
- 8. Transfers

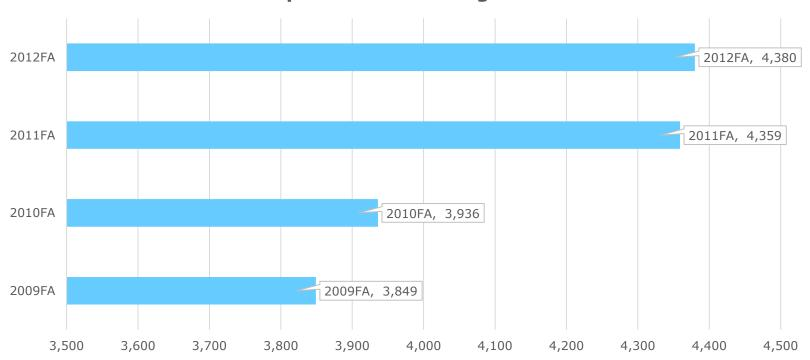
## **Measure 1**College Readiness

#### **Fall TSI Completions**



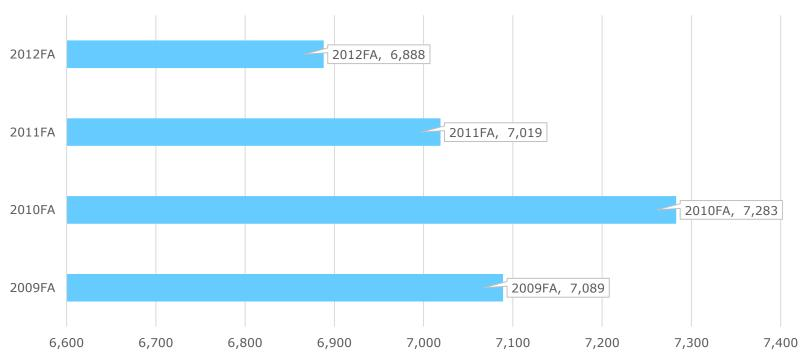
## **Measure 2**First College Level Math

#### **Fall Comparison First College Level Math**



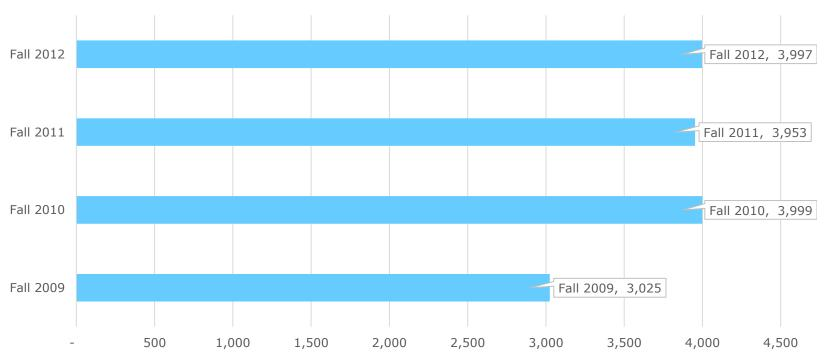
## **Measure 3**First College Level Reading/Writing

#### Fall Comparison First College Level Reading/Writing



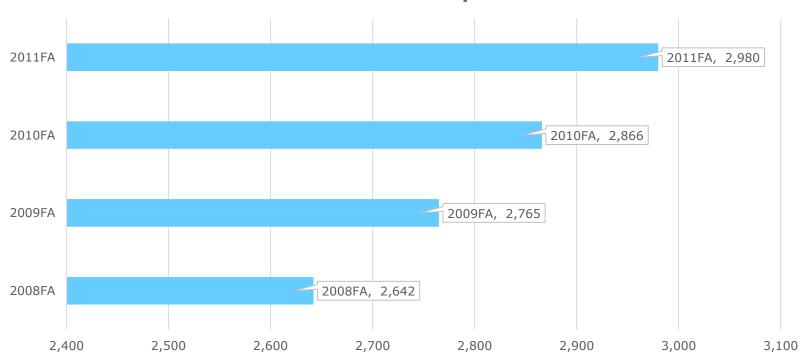
## **Measure 6**Degrees, Core Completers, & Certifications

#### **Fall Awards & Core Completions**



## **Measure 8**Transfers (one year in arrears)

#### **Fall Transfer Comparison**



### **Accountability Scorecard**

http://www.dcccd.edu/Emp/Departments/IR/accountability/Pages/Accountability-Success.aspx

#### Success Point Measures 1-8

#### Key:

- An increase from the previous semester.
- A decrease from the previous semester.
- No change/neutral.

Measure 1: College Readiness			Measure 2: First College Level Math		
2012FA - 4,201	2013FA		2012FA - 4,380	2013FA	
2011FA - 4,111	٥	<u> View</u>	2011FA - 4,359	0	View

### **Report With Purpose**

http://www.dcccd.edu/Emp/Departments/IR/Pages/default.aspx

Repurposed Web Presence for the District Office of Institutional Research with new reporting tools such as:

- District Level Fact Book
  - http://www.dcccd.edu/Emp/Departments/IR/fact-book/Instructional/Pages/2013-FactBook.aspx
- District Level Continuing Education Reports
  - http://www.dcccd.edu/Emp/Departments/IR/CE/Pages/default.aspx
- District Level Accountability Measures
  - http://www.dcccd.edu/Emp/Departments/IR/accountability/Pages/Accountability-Success.aspx
- Next Steps: Spring update on all Key Performance Indicators.

#### **Thank You!**

## Accountability Measures & Report Solutions

Report With Purpose...